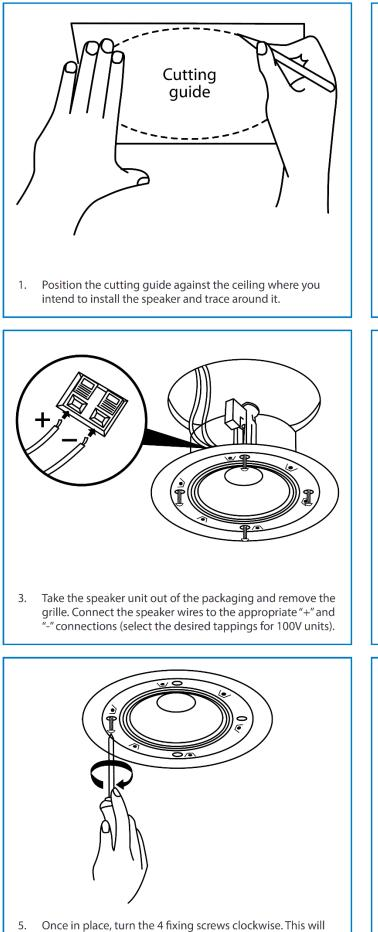
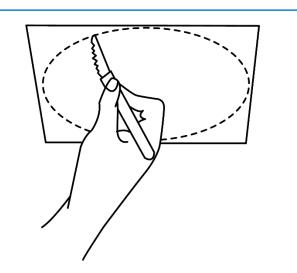
Ceiling Speaker Installation



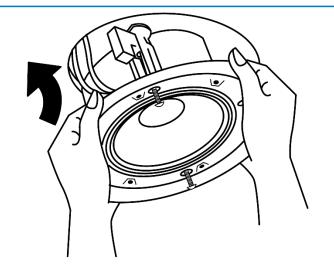
Item ref: 952.261UK & 952.262UK



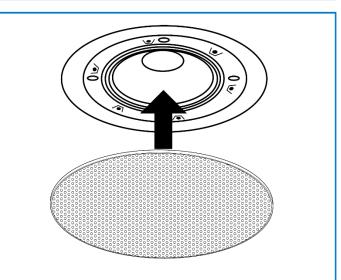
cause the dog-ear clamps to rotate outwards and tighten 6. Place the magnetic magnetic



2. Cut out the treed area using a pad saw or other suitable tool.



4. Turn the mounting screws in part way to help cut the threads. Install the speaker unit into the cut-out, ensuring that the 4 dog-ear mounts are turned inwards.



6. Place the speaker grille back onto the speaker, it will fix magnetically.